

Face Load Cell

Uniaxial

Type M55991A... is designed to measure the force in the face of the crash test dummy Thor (TH).

- Uniaxial (F_x)
- UPS module integrable
- Low linearity errors and hysteresis errors
- Kistler system cabling
- Polarities according to SAE J211/1

Description

The load cell is based on the principle of a tensile/compression bar. In order to reduce cross impacts, the tensile bar is devided into four bars with equivalent cross section.

The induced force creates a mechanical stretching respectively buckling in the body. The resistance changes, which are proportional to the force, are measured by means of strain gage, designed as full bridge circuit.

The load cell is available with UPS module which is integrated in an external housing in the wiring or in the connector. Customized cable lengths and connectors with specific pin assignments are optionally available.

Application

The load cell is directly assembled at the designated location in the dummy and provides important information about the loads on the human body occurring during a crash test.



Type M55991A...



Technical Data

Measuring range	kN	4,45
Bridge output voltage (typ.)	mV/V	1,1
Sensitivity (typ.)	mV/V/kN	0,22
Bridge resistance	Ω	350
Ultimate load, static	%	150
Supply voltage ¹⁾	VDC	2,5 15
Insulation resistance ²⁾	GΩ	>10
Operating temperature range	°C	-20 80
Storage temperature range	°C	-30 90
Amplitude non-linearity	%	<1
Hysteresis	%	<1
Bridge zero output (typ. / max.)	mV/V	0,01/0,03
Weight (without cable)	grams	33

All specifications are typical at 25 ° C and rated at 10 V sensor supply voltage, unless otherwise specified.

- 1) With UPS module 9 ... 12 VDC
- All wires to load cell housing, measured with 500 VDC



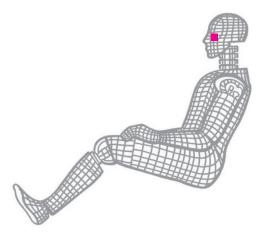


Fig. 1: Dummy application, location acetabulum

Sensor Fx Axis red +Exc yellow -Exc black Cable shield

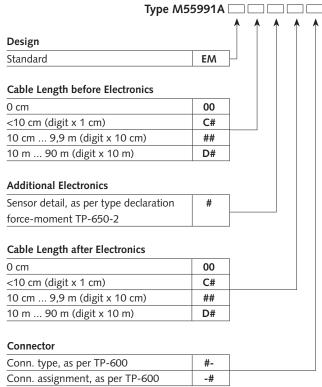
Fig. 2: Cable assembly

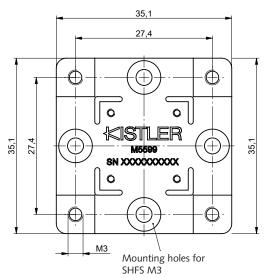
Included Accessories

None

Optional Accessories Add. label with serial number, plug side UPS module Add. label with ID number at sensor Add. shunt Type No. M015KABID on request M015KABID on request

Ordering Key





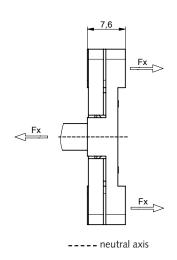


Fig. 3: Dimensions

Page 2/2

This information corresponds to the current state of knowledge. Kistler reserves the right to make technical changes. Liability for consequential damage resulting from the use of Kistler products is excluded.

©2017 ... 2019, Kistler Group, Eulachstrasse 22, 8408 Winterthur, Switzerland Tel. +41 52 224 11 11, Fax +41 52 224 14 14, info@kistler.com, www.kistler.com Kistler is a registered trademark of Kistler Holding AG.